



OKLAHOMA HORSE RACING COMMISSION AUDIT REPORT OF GAMING OPERATIONS WILL ROGERS DOWNS AND REMINGTON PARK

Contract Audit

October 2022

Cindy Byrd, CPA
State Auditor & Inspector

OKLAHOMA HORSE RACING COMMISSION AUDIT REPORT OF GAMING OPERATIONS WILL ROGERS DOWNS AND REMINGTON PARK OCTOBER 2022



Cindy Byrd, CPA | State Auditor & Inspector

2300 N. Lincoln Blvd., Room 123, Oklahoma City, OK 73105 | 405.521.3495 | www.sai.ok.gov

November 14, 2022

TO THE MEMBERS OF THE OKLAHOMA HORSE RACING COMMISSION

Transmitted herewith is the Audit Report of Gaming Operations for Will Rogers Downs and Remington Park for the month of October 2022. The report is the result of our monitoring and data accumulation in accordance with the State Auditor and Inspector's contract with the Oklahoma Horse Racing Commission (OHRC) and Title 3A of the Oklahoma Statutes for Gaming.

The goal of the State Auditor and Inspector is to promote accountability and fiscal integrity in state and local government. Maintaining our independence as we provide this service to the taxpayers of Oklahoma is of utmost importance.

We wish to take this opportunity to express our appreciation for the assistance and cooperation extended to our Office during our engagement.

Sincerely,

CINDY BYRD, CPA

OKLAHOMA STATE AUDITOR & INSPECTOR

TABLE OF CONTENTS

	PAGE
STATE AUDITOR AND INSPECTOR LETTER	4
TOTAL GAMING REVENUE	5
COMPARISON OF PRIOR MONTH AND PRIOR YEAR	6
YEAR TO DATE GAMING TOTALS	7
WILL ROGERS DOWNS REVENUE	8
REMINGTON PARK REVENUE	9
PRIOR TWELVE MONTH GRAPH	10



Cindy Byrd, CPA | State Auditor & Inspector

2300 N. Lincoln Blvd., Room 123, Oklahoma City, OK 73105 | 405.521.3495 | www.sai.ok.gov

TO THE MEMBERS OF THE OKLAHOMA HORSE RACING COMMISSION

We performed an audit in accordance with the OHRC Gaming Contract and Title 3A of the Oklahoma Statutes for Gaming. The information presented in this report is derived from gaming data obtained from the gaming vendors and licensees located at Will Rogers Downs and Remington Park for the month of October 2022.

Because our procedures do not constitute an audit conducted in accordance with generally accepted auditing standards, we do not express such an opinion on the information. This report relates only to this information and does not extend to any financial statements of the racetracks or racinos.

In planning and performing these procedures, we considered the internal control structure of the gaming departments; however, our procedures were substantially less in scope than the procedures we would have applied if we had been engaged to express an opinion on the internal controls. Accordingly, we do not express an opinion on their internal control structure.

Sincerely,

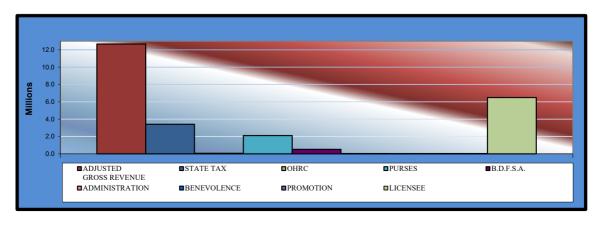
CINDY BYRD, CPA

OKLAHOMA STATE AUDITOR & INSPECTOR

November 14, 2022

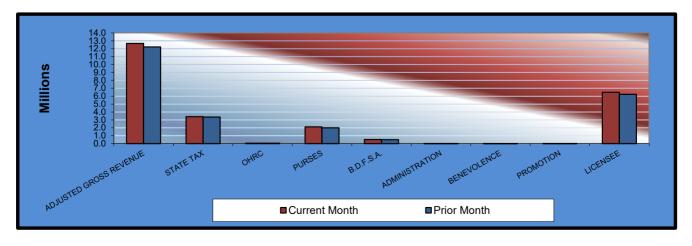
Gaming at Oklahoma Horse Racing Tracks Will Rogers Downs and Remington Park Total Gaming Revenue October 2022

	<u>TOTAL</u>	WILL ROGERS DOWNS	REMINGTON PARK
Gaming Days This Month	62	31	31
Adjusted Gross Revenue	\$12,667,039.49	\$1,949,805.27	\$10,717,234.22
State Tax			
General Revenue Fund	409,218.09	23,397.66	385,820.43
Education Reform	3,000,932.70	171,582.87	2,829,349.83
Oklahoma Horse Racing Commission	63,335.20	9,749.02	53,586.18
Purse Fund			
<u>Purses</u>			
Thoroughbred	1,104,282.31	252,329.17	851,953.14
Quarterhorse	902,520.12	231,011.71	671,508.41
Paint & Appaloosa	107,688.30	25,667.97	82,020.33
Breeding Development Fund			
Special Account			
Thoroughbred	210,369.09	30,453.52	179,915.57
Quarterhorse	280,666.15	23,492.72	257,173.43
Paint & Appaloosa	23,776.84	2,610.30	21,166.54
Administration	40.400.04	0.000.04	10 500 07
Thoroughbred	13,483.61	2,900.34	10,583.27
Quarterhorse	12,135.24	2,610.30	9,524.94
Paint & Appaloosa	1,348.36	290.03	1,058.33
Benevolence	C 744 00	4 450 47	E 004 60
Thoroughbred	6,741.80	1,450.17	5,291.63
Quarterhorse	6,067.62 674.18	1,305.15 145.02	4,762.47 529.16
Paint & Appaloosa	0/4.10	145.02	529.10
Promotions Theroughbrod	13,483.61	2,900.34	10,583.27
Thoroughbred Quarterhorse	12,135.24	2,900.34	9,524.94
Paint & Appaloosa	1,348.36	290.03	1,058.33
ι απτ α πρραιούσα	1,040.00	230.03	1,000.00
Licensee	\$6,496,832.67	\$1,165,008.65	\$5,331,824.02



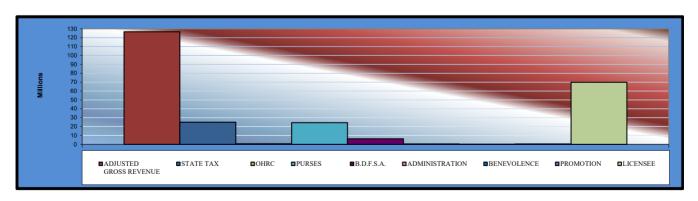
Gaming at Oklahoma Horse Racing Tracks Will Rogers Downs and Remington Park Comparison of Prior Month and Prior Year October 2022

Gaming Days	<u>TOTAL</u> 62	PRIOR MONTH 60	% CHANGE 3.33%	October <u>2021</u> 62	% <u>CHANGE</u> 0.00%
Adjusted Gross Revenue	\$12,667,039.49	\$12,224,291.40	3.62%	\$12,713,098.61	-0.36%
State Tax General Revenue Fund	409,218.09	403,429.21	1.43%	414,835.35	-1.35%
Education Reform	3,000,932.70	2,958,480.89	1.43%	3,042,125.93	-1.35%
Oklahoma Horse Racing Commission	63,335.20	61,121.46	3.62%	63,565.48	-0.36%
Purse Fund					
<u>Purses</u>	4 404 000 04	4 047 075 05	E 070/	4 000 700 05	0.400/
Thoroughbred	1,104,282.31	1,047,975.05	5.37%	1,099,708.95	0.42%
Quarterhorse	902,520.12	851,170.52	6.03% 5.61%	896,197.34	0.71% 0.52%
Paint & Appaloosa Breeding Development Fund	107,688.30	101,969.10	3.01%	107,131.62	0.52%
Special Account					
Thoroughbred	210,369.09	203,430.74	3.41%	211,335.11	-0.46%
Quarterhorse	280,666.15	275,094.67	2.03%	283,742.30	-1.08%
Paint & Appaloosa	23,776.84	23,171.49	2.61%	23,972.77	-0.82%
Administration	20,	_0,	2.0.75	_0,0:	0.0270
Thoroughbred	13,483.61	12,834.93	5.05%	13,446.60	0.28%
Quarterhorse	12,135.24	11,551.44	5.05%	12,101.95	0.28%
Paint & Appaloosa	1,348.36	1,283.49	5.05%	1,344.67	0.27%
<u>Benevolence</u>					
Thoroughbred	6,741.80	6,417.46	5.05%	6,723.31	0.28%
Quarterhorse	6,067.62	5,775.72	5.05%	6,050.97	0.28%
Paint & Appaloosa	674.18	641.74	5.06%	672.33	0.28%
<u>Promotions</u>					
Thoroughbred	13,483.61	12,834.93	5.05%	13,446.60	0.28%
Quarterhorse	12,135.24	11,551.44	5.05%	12,101.95	0.28%
Paint & Appaloosa	1,348.36	1,283.49	5.05%	1,344.67	0.27%
Licensee	\$6,496,832.67	\$6,234,273.63	4.21%	\$6,503,250.71	-0.10%



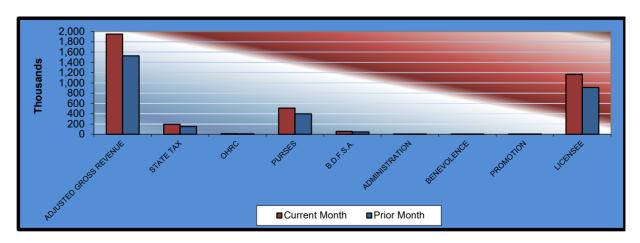
Gaming at Oklahoma Horse Racing Tracks Will Rogers Downs and Remington Park Year to Date Gaming Totals Comparison October 2022

	WILL				
	ROGERS	REMINGTON	2022	2021	%
	DOWNS	PARK	TOTAL	TOTAL	CHANGE
Gaming Days This Year	304	304	608	608	0.00%
James Jajo Tillo Toal	• • • • • • • • • • • • • • • • • • • •				0.0076
Adjusted Gross Revenue	<u>\$18,116,010.99</u>	<u>\$108,570,209.03</u>	\$126,686,220.02	\$121,203,797.69	4.52%
State Tax					
General Revenue Fund	217,392.12	2,768,527.50	2,985,919.62	2,779,847.06	7.41%
Education Reform	1,594,208.97	20,302,535.17	21,896,744.14	20,385,545.24	7.41%
Oklahoma Horse Racing Commission	90,580.06	542,851.04	633,431.10	606,018.96	4.52%
Purse Fund					
<u>Purses</u>					
Thoroughbred	2,126,903.49	10,643,153.07	12,770,056.56	12,489,133.01	2.25%
Quarterhorse	1,947,216.81	8,388,920.00	10,336,136.81	10,012,905.34	3.23%
Paint & Appaloosa	216,357.43	1,024,651.42	1,241,008.85	1,201,053.66	3.33%
Breeding Development Fund					
Special Account					
Thoroughbred	256,695.24	2,247,622.38	2,504,317.62	2,275,108.49	10.07%
Quarterhorse	198,022.05	3,212,777.88	3,410,799.93	3,274,911.97	4.15%
Paint & Appaloosa	22,002.45	264,426.16	286,428.61	275,370.41	4.02%
<u>Administration</u>					
Thoroughbred	24,447.17	132,213.08	156,660.25	151,428.12	3.46%
Quarterhorse	22,002.45	118,991.79	140,994.24	136,285.32	3.46%
Paint & Appaloosa	2,444.71	13,221.31	15,666.02	15,142.84	3.45%
Benevolence					
Thoroughbred	12,223.58	66,106.54	78,330.12	75,714.08	3.46%
Quarterhorse	11,001.23	59,495.88	70,497.11	68,142.66	3.46%
Paint & Appaloosa	1,222.36	6,610.64	7,833.00	7,571.40	3.46%
<u>Promotions</u>					
Thoroughbred	24,447.17	132,213.08	156,660.25	151,428.12	3.46%
Quarterhorse	22,002.45	118,991.79	140,994.24	136,285.32	3.46%
Paint & Appaloosa	2,444.71	13,221.31	15,666.02	15,142.84	3.45%
Licensee	\$11,324,396.54	\$58,513,678.99	\$69,838,075.53	\$67,146,762.85	4.01%



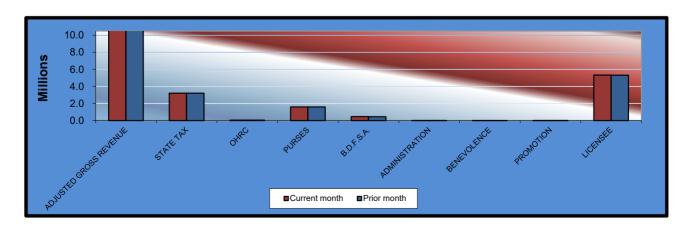
Gaming at Oklahoma Horse Racing Tracks Will Rogers Downs and Remington Park Will Rogers Downs Revenue October 2022

Will Rogers Downs	CURRENT MONTH	PRIOR MONTH	% <u>CHANGE</u>	October <u>2021</u>	% CHANGE
Gaming Days	31	30	3.33%	31	0.00%
Adjusted Gross Revenue	\$1,949,805.27	\$1,526,886.59	27.70%	\$1,784,841.49	9.24%
State Tax					
General Revenue Fund	23,397.66	18,322.64	27.70%	21,418.09	9.24%
Education Reform	171,582.87	134,366.02	27.70%	157,066.05	9.24%
Oklahoma Horse Racing					
Commission	9,749.02	7,634.44	27.70%	8,924.20	9.24%
Purse Fund					
<u>Purses</u>					
Thoroughbred	252,329.17	197,598.22	27.70%	230,980.81	9.24%
Quarterhorse	231,011.71	180,904.57	27.70%	211,466.90	9.24%
Paint & Appaloosa	25,667.97	20,100.52	27.70%	23,496.31	9.24%
Breeding Development Fund					
Special Account					
Thoroughbred	30,453.52	23,848.06	27.70%	27,876.99	9.24%
Quarterhorse	23,492.72	18,397.07	27.70%	21,505.11	9.24%
Paint & Appaloosa	2,610.30	2,044.12	27.70%	2,389.46	9.24%
<u>Administration</u>					
Thoroughbred	2,900.34	2,271.24	27.70%	2,654.95	9.24%
Quarterhorse	2,610.30	2,044.12	27.70%	2,389.46	9.24%
Paint & Appaloosa	290.03	227.12	27.70%	265.50	9.24%
Benevolence					
Thoroughbred	1,450.17	1,135.62	27.70%	1,327.48	9.24%
Quarterhorse	1,305.15	1,022.06	27.70%	1,194.73	9.24%
Paint & Appaloosa	145.02	113.56	27.70%	132.75	9.24%
<u>Promotions</u>					
Thoroughbred	2,900.34	2,271.24	27.70%	2,654.95	9.24%
Quarterhorse	2,610.30	2,044.12	27.70%	2,389.46	9.24%
Paint & Appaloosa	290.03	227.12	27.70%	265.50	9.24%
Licensee	\$1,165,008.65	\$912,314.73	27.70%	\$1,066,442.79	9.24%



Gaming at Oklahoma Horse Racing Tracks Will Rogers Downs and Remington Park Remington Park Revenue October 2022

Remington Park	CURRENT	PRIOR	%	October	%
Gaming Days	<u>MONTH</u> 31	<u>MONTH</u> 30	<u>CHANGE</u> 3.33%	2021 31	<u>CHANGE</u> 0.00%
Garring Days	31	30	3.3370	31	0.00%
Adjusted Gross Revenue	\$10,717,234.22	\$10,697,404.81	0.19%	\$10,928,257.12	-1.93%
State Tax					
General Revenue Fund	385,820.43	385,106.57	0.19%	393,417.26	-1.93%
Education Reform	2,829,349.83	2,824,114.87	0.19%	2,885,059.88	-1.93%
Education Reform	2,020,040.00	2,024,114.07	0.1070	2,000,000.00	-1.5576
Oklahoma Horse Racing					
Commission	53,586.18	53,487.02	0.19%	54,641.28	-1.93%
Purse Fund					
Purses	054.050.44	050 070 00	0.400/	000 700 44	4.000/
Thoroughbred	851,953.14	850,376.83	0.19%	868,728.14	-1.93%
Quarterhorse	671,508.41	670,265.95	0.19%	684,730.44	-1.93%
Paint & Appaloosa	82,020.33	81,868.58	0.19%	83,635.31	-1.93%
Breeding Development Fund					
Special Account	179,915.57	170 500 60	0.19%	183,458.12	-1.93%
Thoroughbred Quarterhorse	257,173.43	179,582.68 256,697.60	0.19%	262,237.19	-1.93% -1.93%
Paint & Appaloosa	21,166.54	21,127.37	0.19%	21,583.31	-1.93 <i>%</i> -1.93%
Administration	21,100.54	21,121.31	0.1970	21,000.01	-1.9370
Thoroughbred	10,583.27	10,563.69	0.19%	10,791.65	-1.93%
Quarterhorse	9.524.94	9.507.32	0.19%	9.712.49	-1.93%
Paint & Appaloosa	1,058.33	1,056.37	0.19%	1,079.17	-1.93%
Benevolence	1,000.00	1,000.07	0.1370	1,079.17	-1.9370
Thoroughbred	5,291.63	5,281.84	0.19%	5,395.83	-1.93%
Quarterhorse	4,762.47	4,753.66	0.19%	4,856.24	-1.93%
Paint & Appaloosa	529.16	528.18	0.19%	539.58	-1.93%
Promotions	0200	0200	0075	333.33	110070
Thoroughbred	10,583.27	10,563.69	0.19%	10,791.65	-1.93%
Quarterhorse	9,524.94	9,507.32	0.19%	9,712.49	-1.93%
Paint & Appaloosa	1,058.33	1,056.37	0.19%	1,079.17	-1.93%
Licensee	\$5,331,824.02	\$5,321,958.90	0.19%	\$5,436,807.92	-1.93%



Gaming at Oklahoma Horse Racing Tracks Will Rogers Downs and Remington Park Prior Twelve Month Graph October 2022

